



SMALL GRANTS PROGRAMME RESULTS REPORT (FY 2017-2023)

LEBANON



COUNTRY REPORT CARD FY 2017-2023

PORTFOLIO PROFILE SINCE INCEPTION

Country Programme Name	Lebanon					
Year Started	2006					
	GEF Non-GEF Tota					
Number of projects	104	10	114			
Grant amount committed	3,969,941	449,428	4,419,369			
Project level co-financing in cash	2,105,888	134,924	2,240,812			
Project level co-financing in kind	1,014,088	46,200	1,060,288			
Total co-financing *	3,750,528					
Source: SGP database as of 2023						
* Total co-financing = Total project level co-financing (in cash and in kind) + Non-GEF grant amount committed						

July 2016 -July 2017 -July 2018 -July 2019 -July 2020 -July 2022 -**Total Value** June 2021 June 2017 June 2018 June 2019 June 2020 June 2023 2016 - 2023 Focal Area Distribution (by completed projects) Biodiversity 2 1 2 2 3 10 -Climate Change 1 1 1 1 4 --Land Degradation 1 1 1 3 ---Sustainable Forest Management 2 2 -----International Waters 1 1 -----Chemicals and Waste 1 1 ----**Total Projects Completed** 6 3 3 1 4 21 4

Source: Reporting by Country Programme as part of Annual Monitoring Process (2016-2023)

	July 2016 - June 2017	July 2017 - June 2018	July 2018 - June 2019	July 2019 - June 2020	July 2020 - June 2021	July 2021 - June 2022	July 2022 - June 2023	Total Value 2016 - 2023 **
** Kindly note the total values 2016-2023 have undergond time and/or inclusion of more results based on verificatio			e that supports a	ggregation of res	sults over time. T	his includes rem	oval of duplicativ	e data over
PROGRESS TOWARDS FOCAL AREA O		leaning						
Biodiversity								
Number of biodiversity projects completed	2	1	2	2	-	-	3	10
Number of Protected Areas (PAs) positively								
influenced	-	-	2	2	-	-	4	8
Hectares of PAs	-	-	-	800	-	-	994	1,794
Number of biodiversity-based products								
sustainably produced	1	2	-	-	-	-	-	3
Number of target landscapes/seascapes under								
improved community conservation and								
sustainable use	-	23	-	-	-	-	2	25
Hectares of target landscapes/seascapes under								
improved community conservation and								
sustainable use	-	101,171	-	-	-	-	124	101,295
Climate Change								
Number of climate change projects completed	1	1	1	-	-	-	1	4
Hectares of forests and non-forest lands with								
restoration and enhancement of carbon stocks								
initiated through completed projects	-	-	-	-	-	-	450	450
Number of typologies of community-oriented,								
locally adapted energy access solutions with								
successful demonstrations or scaling up and	2							2
replication Number of households achieving energy access	2	-	-	-	-	-	-	2
co-benefits (ecosystem effects, income, health								
and others)	-	10,000	-	-	-	-	-	10,000
Breakdown of projects		10,000	<u> </u>				I	_0,000
Low carbon technology and renewable								
energy projects	1	-	-	-	-	-	-	1

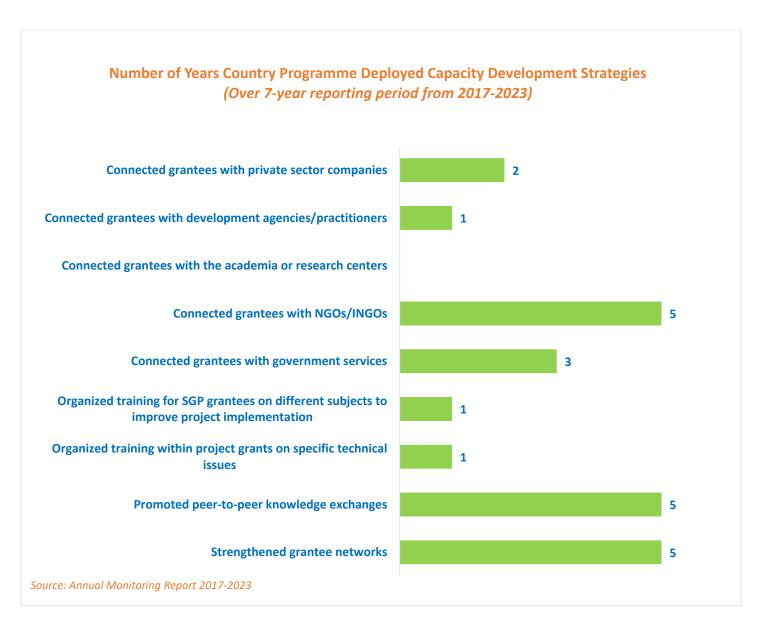
	July 2016 - June 2017	July 2017 - June 2018	July 2018 - June 2019	July 2019 - June 2020	July 2020 - June 2021	July 2021 - June 2022	July 2022 - June 2023	Total Value 2016 - 2023 **
Energy efficiency solutions projects	1	-	-	-	-	-	-	1
Conservation and enhancement of carbon stocks projects	-	1	-	-	-	-	1	2
Land Degradation								
Number of land degradation projects completed	1	-	-	1	1	-	-	3
Number of community members with improved actions and practices that reduce negative impacts on land uses	240	_	_	65	600	_	_	905
Number of community members demonstrating sustainable land and forest management practices	240	-	-	65	600	-	_	905
Hectares of land brought under improved management practices	7	-	-	1	258	-	-	266
Number of farmer leaders involved in successful demonstrations of agro-ecological practices	27	_	-	50	40	-	-	117
Number of farmer organizations, groups or networks disseminating climate-smart agroecological practices	-	-	-	2	-	-	-	2
Sustainable Forest Management		1	1			1	1	
Number of sustainable forest management projects completed	2	-	-	-	-	-	-	2
International Waters								
Number of international waters projects completed	-	1	-	-	-	-	-	1
Chemicals and Waste								
Number of chemicals and waste projects completed	-	1	-	-	-	-	-	1
Community-Based Tools/Approaches Deployed as Part of the Portfolio								
Solid waste management (reduce, reuse, and recycle)	-	Yes	Yes	-	-	-	-	2

	July 2016 - June 2017	July 2017 - June 2018	July 2018 - June 2019	July 2019 - June 2020	July 2020 - June 2021	July 2021 - June 2022	July 2022 - June 2023	Total Value 2016 - 2023 **
GRANTMAKER PLUS		•						
CSO-Government Dialogue								
Number of CSO-government dialogues supported	-	-	-	2	-	-	-	2
Number of CSO/CBO representatives involved in the dialogues	-	-	-	20	-	-	-	20
South-South Exchange						• •		
Number of South-South exchanges supported	-	1	-	-	-	-	-	1
Gender	I	1		ſ	ſ	r	1	
Number of gender responsive completed projects	6	4	2	2	1	-	4	19
Number of completed projects led by women	2	1	1	2	1	-	4	11
Programme Management: NSC gender focal point (yes/no)	Yes	7						
Indigenous Peoples								
Ways to encourage IP projects	I	1		ſ	ſ	r	1	
Proposals accepted in local languages (yes/no)	-	-	Yes	Yes	Yes	Yes	-	4
Youth	Т							
Number of completed projects that included youth	4	2	2	-	1	-	3	12
Number of youth organizations	3	5	-	-	-	-	-	8
Programme Management: NSC youth focal point (yes/no)	Yes	Yes	Yes	Yes	Yes	-	Yes	6
Persons with Disability	T							
Number of disabled persons organizations	_	5	-	-	-	-	_	5
BROADER ADOPTION (Scaling up, Replication, Policy Influence, Improving Livelihoods)								
Projects replicated or scaled up	4	3	1	2	1	-	3	14

	July 2016 - June 2017	July 2017 - June 2018	July 2018 - June 2019	July 2019 - June 2020	July 2020 - June 2021	July 2021 - June 2022	July 2022 - June 2023	Total Value 2016 - 2023 **
Projects with policy influence	2	1	1	1	-	-	2	7
Projects improving livelihoods of communities	2	1	2	2	1	-	3	11
PROGRAMME EFFECTIVENESS	<u>.</u>							
Peer-to-peer exchanges conducted	7	3	4	1	10	-	1	26
Community-level trainings conducted	53	265	50	19	7	-	15	409
Number of projects monitored through field visits	9	10	10	10	-	3	10	52
PROGRAMME MANAGEMENT								
National Steering Committee								
Number of NSC meetings occurred during the reporting period	2	11	11	-	-	5	8	37
Average number of NSC members that participated in each NSC meeting	9	8	9	-	-	8	8	8

GRAPHICAL REPRESENTATION OF KEY RESULTS

Interpreting the Green Bars in Graphs: The presence of green bars indicates the number of years that the country programme has achieved specific results. If a green bar is absent, it signifies that while the associated result is not observed in the country programme, it is still evident in the overall aggregated SGP portfolio.



Number of Years Country Programme Deployed Gender Mainsreaming Strategies (Over 7-year reporting period from 2017-2023)

Have a gender mainstreaming strategy or gender action plan for your country programme

Connect women group projects at the national level with regional and/or global networks

Support the networking and creation of women organizations at the national level

Have targets on the proportion of projects to focus on gender issues

Use the NSC gender checklist for the approval of projects

Partner with gender/women's organization in the country

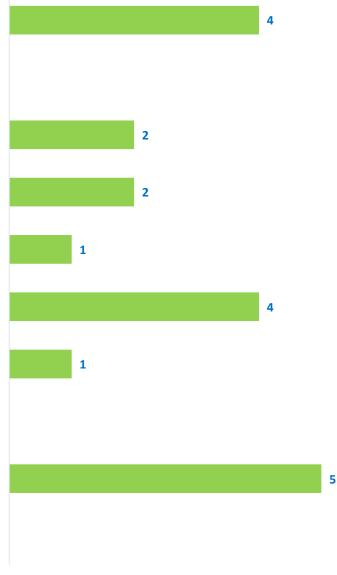
Produce knowledge and guidance materials on how to mainstream gender in community-based projects

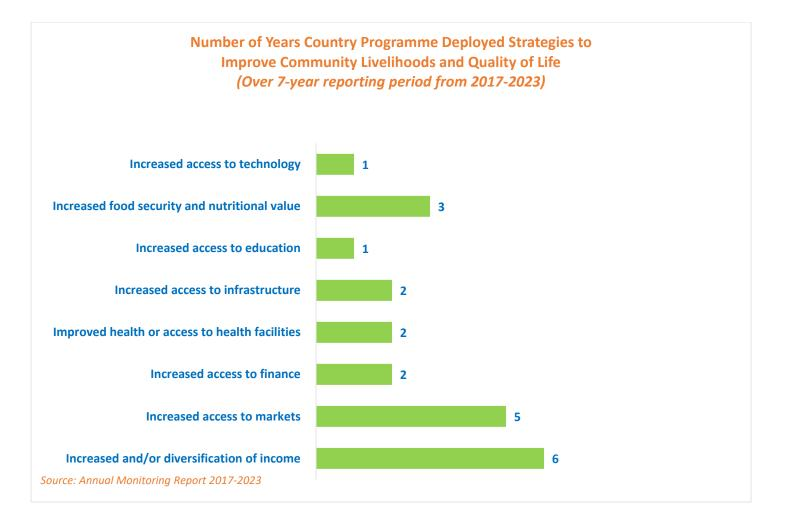
Conduct gender mainstreaming training for grantees

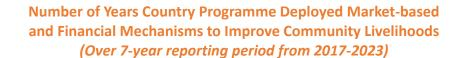
Incorporated gender specific activities, outputs, outcomes, and disaggregated indicators in project design

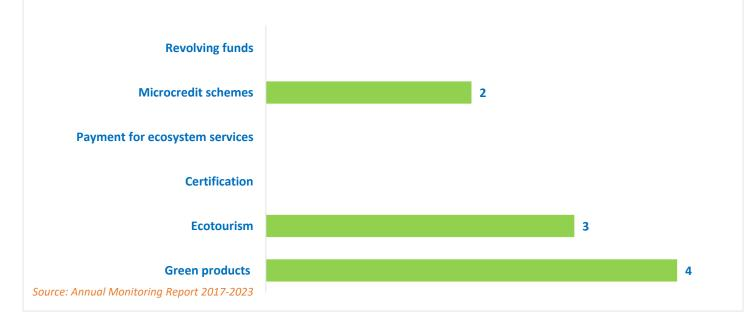
Conduct gender analysis/assessment at the country or project level

Source: Annual Monitoring Report 2017-2023









Number of Years Country Programme Addressed Sustainable Development Goals (Over 7-year reporting period from 2017-2023)



Source: Annual Monitoring Report 2017-2023

EXAMPLES OF PROJECT RESULTS

International Waters

In **Lebanon**, SGP supported a project involving local community members, especially women, in environmental issues by holding awareness meetings dedicated to protecting groundwater and preventing marine pollution from used frying oils. More than 30 awareness sessions for community members and women, 40 meetings for local schools, as well as 3 sessions on making soaps out of oils were held in 3 neighboring towns over 3 years, which raised their awareness of the danger of discharging used frying oils into wastewater. On the other hand, in cooperation with the municipalities, the project provided the local communities a practical way to get rid of the waste oils. 10 containers in Chiah, 6 in Hazmieh and 6 in Furn El Chebbak were distributed for recycling fried oils. As a result, water pollution was reduced by 30%. *(Source: Annual Monitoring Report, 2017-2018)*

South-South Exchange

In May and June 2022, **SGP Morocco** facilitated the participation of the High Atlas Foundation in regional online training on wastewater treatment for their reuse. Organized within the framework of the "Water and Environment Support" project funded by the European Union, the training enabled the capacity building and the exchange of experiences among more than 60 people representing the Mediterranean Partner countries (**Algeria, Egypt, Israel, Jordan, Lebanon, Morocco, Palestine, and Tunisia**) on the appropriate treatment of wastewater by focusing on small wastewater treatment plants. The exchange took place in four 4-hour sessions which strengthened the practical skills in terms of planning, construction, and exploitation of small wastewater treatment facilities. (*Source: Annual Monitoring Report, 2021-2022*)

ALIGNMENT OF OP7 COUNTRY PROGRAMME STRATEGY WITH NATIONAL PRIORITIES

List of relevant conventions and national/regional plans or programmes:

Conventions + national planning frameworks	Date of ratification / completion
GEF-7 National Dialogues	
Convention on Biological Diversity (CBD)	Ratification 11/8/1994 Law No. 360
CBD National Biodiversity Strategy and Action Plan (NBSAP)	First NBSAP developed by the MoE in November 1998
Nagoya Protocol on Access and Benefit-Sharing (ABS)	N/A
UN Framework Convention on Climate Change (UNFCCC)	Ratification 11/8/1994 Law No.359
UNFCCC National Communications (1 st , 2 nd , 3 rd)	Ratification 01/08/94 (Law No. 359) 1st in 1999 2nd in March 2011
	3rd in November 2016
UNFCCC Nationally Appropriate Mitigation Actions (NAMA)	N/A
UNFCCC National Adaptation Plans of Action (NAPA)	N/A
Nationally Determined Contributions (NDCs) for Paris Accord	Signature April 2016
UN Convention to Combat Desertification (UNCCD)	Ratification 21/12/1994 Law No. 469
UNCCD National Action Programmes (NAP)	N/A
Stockholm Convention (SC) on Persistent Organic Pollutants (POPs)	Signature and adhesion Law No. 432 08/08/2002
SC National Implementation Plan (NIP)	Signature May 22, 2001

Minamata Convention (MC) on Marcuny	Datification Accession 12/10/2017
Minamata Convention (MC) on Mercury	Ratification, Accession 13/10/2017
UN 2030 Sustainable Development Goals (SDGs)	September 2015
Voluntary National Reviews (VNRs) for the UN SDGs	Submission July 2018
Strategic Action Programmes (SAPs) for shared international water-bodies (IW) ³	N/A

Others	
The Cartagena Protocol on Biosafety	Adhesion Law No.31, 16/10/2008
Amendments to Barcelona Convention	Adhesion Law No.34 , 16/10/2008
The Kyoto Protocol on climate change	Signature 15/5/2006
The Rotterdam Convention on the prior approval of the transfer of hazardous chemicals	Adhesion Law No.728 (15/5/2006
Stockholm Convention on Persistant Organic pollutants for adoption by the conference of plenipotentiaris.	Signature 22/5/2001
Convention on Wetlands of International Importance especially as Waterfowl Habitat. Ramsar	Accession Law No. 23, 1/3/1999
Amendment to the Montreal Protocol on Substances that deplete the Ozone Layer. Copenhagen	Accession:3/11/1999 Law No. 120
Amendment to the Montreal Protocol on Substances that deplete the Ozone Layer. London	Accession:31/3/1993 Law No. 253
Vienna Convention for the Protection of the Ozone Layer. Vienna	Accession:30/3/1993 Law No. 253
Basel Convention on the Control of Transboudary Movements of Hazardous Wastes and their Disposal. Basel	Ratification:21/12/1994 Law No. 387
Protocol Concerning Mediterranean Specially Protected Areas.	Accession:27/12/1994
Protocol for the Protection of the Mediterranean Sea against Pollution from Land-based Sources. Athens	Signature:17/5/1980 Accession:27/12/1994
Convention on the Prohibition of Military or any other hostile use of Environmental Modification Techniques. Geneva	Signature:18/5/1977
Protocol Concerning Co-operation in Combating Pollution of the Mediterranean Sea by Oil and Other Harmful Substances in Cases of Emergency. Barcelona	Signature:16/2/1976 Accession:30/6/1977 Law No. 126

· · · · · · · · · · · · · · · · ·	Į		
Convention for the Protection of the Mediterranean Sea	Signature:16/2/1976		
against Pollution. Barcelona	Accession:30/6/1977 Law No. 126		
Protocol for the Prevention and Elimination of Pollution of	Signature:16/2/1976		
the Mediterranean Sea by Dumping from Ships and Aircraft.	Accession:30/6/1977 Law No.126		
Barcelona	Accession.50/0/1577 Edw N0.120		
International Convention for the Prevention of Pollution from	Accession:24/11/1993		
Ships. London.	ACCESSION.24/11/1993		
Convention on the Prevention of Marine Pollution by			
Dumping of Wastes and Other Matter. London-Mexico city-	Signature:15/5/1973		
Moscow-Washington			
-			
Treaty on the Prohibition of the Emplacement of Nuclear			
Weapons and other Weapons of Mass Destruction on the	Ratification:7/10/1974 Law No.		
Seabed and the Ocean floor and in the Subsoil. London-	9133		
Moscow-Washington			
International Convention relating to Intervention on the High	Ratification:12/10/1974 Law No.		
Seas in cases of Oil Pollution Casualties. Brussels	9226		

UNDP-implemented Small Grants Programme is delivering integrated results at the country level supporting local level capacities aligned with multiple Multilateral Environmental Conventions. This includes support to work for CBD National Biodiversity Strategy and Action Plan (NBSAP), UNFCCC Nationally Determined Contributions (NDCs), Nationally Appropriate Mitigation Actions (NAMA) and National Adaptation Plans of Action (NAPA), UNCCD National Action Programmes (NAP), and localization of Sustainable Development Goals, amongst many others.

Ratification:12/10/1973 Law No.

28/73

Accession:16/11/1966 Law No.

68/66

International Convention on Civil Liability for Oil Pollution

International Convention for the Prevention of Pollution of

Damage. Brussels

the Sea by Oil. London

METHODOLOGICAL BASIS OF COUNTRY REPORT

- Results aggregations over time are only for completed projects.
- With SGP's rolling modality, results reflect all ongoing operational phases during the indicated period. Please refer to the total projects completed on the first page for information in this regard.
- The source of reported results is the annual monitoring process, which is part of the annual monitoring requirements for each country programme. Additionally, evaluative evidence sources have also been leveraged, if available for the country programme.
- This results report benefits from extensive quality assurance. All information across all countries in the portfolio is harmonized, verified, and evidenced before being reported. Several layers of this quality assurance have been implemented in the generation of this report and there are no result duplications across years. This point is important not only for a specific unit of measurement (i.e., indicator selected) but also for results aggregation across years in a given operational phase. Reported results include both direct and indirect global-environmental and socio-economic benefits. This is due to SGP's work in two key areas:
 - SGP works towards behavioural change at individual, organizational, and community levels. Social determinants that shape human interaction with the environment play an important role, especially at the community level, as sustainability and the continuation of environmental gains often depend on them. These factors include positive shifts in knowledge, attitudes, practices, social and cultural norms, and conventions. Such interventions shape not only demand but also communication between community leaders and other influencers in promoting the adoption of environmentally friendly behaviours and practices. Often, SGP projects have ripple effects that go well beyond the direct scope of the project, emphasizing the importance of measuring indirect impact.
 - Encouraging Community Action for Environmental Change. For many years, SGP has focused on promoting and supporting local community groups to bring about broader and sustainable environmental change. This approach is a key aspect of SGP's work and recognizes the power of motivated community groups to create significant impact and drive positive transformation. Community group action refers to informal gatherings of individuals and organizations in the community who share a common belief and purpose. It involves taking practical steps over time to address environmental and socioeconomic challenges and creating positive change. This grassroots-level approach relies on the active involvement and empowerment of the community, with the initial efforts acting as a catalyst for further mobilization. By encouraging self-governance and involving those most affected by the issues, community action can extend its influence to more people in the community, underscoring the importance of measuring indirect impact.